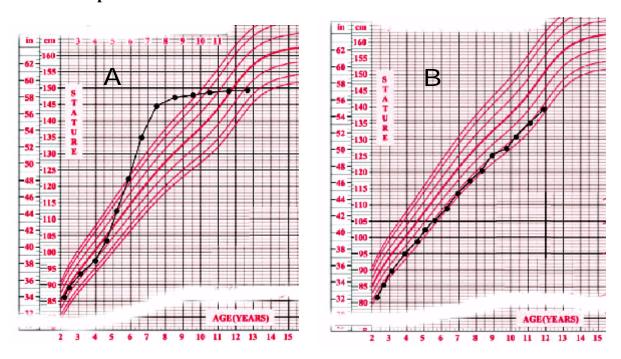
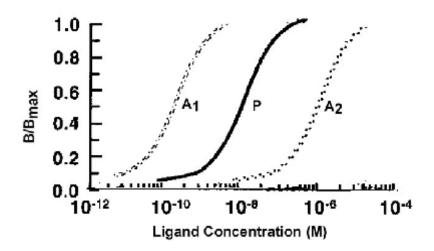
2001 Endocrine Exam Questions

TTUHSC Physiology Thomas A. Pressley, Section Leader



Figures A and B are copies of standard pediatric growth charts in which height is plotted as a function of age. Confidence limits for a normal population of girls are indicated by the seven lines running from lower left to upper right. The darker line in the middle of these fainter lines indicates the fiftieth percentile. In each chart, a patient's growth is depicted by the continuous line with closed circles.

- 41. The growth rate of the girl depicted in Figure A is the result of
 - A. dwarfism.
 - B. gigantism.
 - C. hypothyroidism.
 - D. normal maturation.
 - E. precocious puberty.
- 42. The growth rate of the girl depicted in Figure B is the result of
 - A. a deficiency of insulin-like growth factor I (IGF-I) receptors.
 - B. dwarfism.
 - C. hypothyroidism.
 - D. normal maturation.
 - E. precocious puberty.



- 43. The graph depicts the results from a hypothetical equilibrium binding experiment using radiolabeled progesterone (P) and two labeled agonists (A_1 and A_2). Based on this data, you can conclude that
 - A. A_1 binds with greater cooperativity than A_2 .
 - B. A_1 is an antagonist.
 - C. binding of A_2 is irreversible.
 - D. progesterone at a concentration of 10⁻¹⁰ M would nearly saturate the receptor.
 - E. the receptor has a greater affinity for progesterone than for A_2 .
- 44. Local communication between cells of the same type is described as
 - A. autocrine.
 - B. endocrine.
 - C. paracrine.
 - D. paradoxical.
 - E. redundant.
- 45. The insulin receptor
 - A. acts as a ligand-responsive transcription factor.
 - B. has a single subunit.
 - C. has tyrosine kinase activity.
 - D. is an ion channel.
 - E. is coupled to adenylate cyclase.

- 46. Oxidation of free fatty acids promotes
 - A. decreased glucose utilization by muscle.
 - B. increased glucose uptake by adipocytes.
 - C. increased hepatic glycolysis.
 - D. increased hepatic lipogenesis.
 - E. all of the above.
- 47. A respiratory quotient of 0.86 is measured in a patient. This value implies that the patient is
 - A. an uncontrolled Type I diabetic.
 - B. fasting.
 - C. oxidizing more carbohydrate, relative to normal.
 - D. oxidizing more fat, relative to normal.
 - E. oxidizing more protein, relative to normal.
- 48. Glucagon
 - A. enhances glycogen synthesis in the liver.
 - B. inhibits protein synthesis in muscle.
 - C. produces C-peptide when degraded.
 - D. promotes hepatic gluconeogenesis.
 - E. stimulates lipogenesis in adipocytes.
- 49. Stimulation of the adenylate cyclase cascade in hepatocytes
 - A. activates glycogen synthase.
 - B. dephosphorylates phosphorylase kinase.
 - C. encourages glycolysis.
 - D. phosphorylates glycogen phosphorylase.
 - E. promotes conversion of glucose to pyruvate.
- 50. Rapid intravenous administration of glucose will increase the secretion of
 - A. cortisol.
 - B. glucagon.
 - C. growth hormone (GH).
 - D. insulin.
 - E. norepinephrine.

51.	Thyroxine	(T_4)
-----	-----------	---------

- A. decreases basal metabolic rate (BMR).
- B. is a metabolite of triiodothreonine (T_3) .
- C. is required for normal maturation of the central nervous system.
- D. all of the above.
- E. none of the above.
- 52. A laboratory rat is injected with an unidentified substance, X. Within a couple of minutes, heart rate, mean systemic blood pressure, and rate of breathing increase. A blood sample reveals an elevated concentration of circulating glucose. What is X?
 - A. cortisol
 - B. epinephrine
 - C. glucagon
 - D. growth hormone (GH)
 - E. insulin
- 53. A second rat is injected daily with an unidentified substance, Y. Over the next two weeks, the animal becomes increasingly lethargic and nonresponsive. Examination of its thyroid reveals hyperplasia and hypertrophy. What is Y?
 - A. thiocyanate
 - B. thyroglobulin
 - C. thyroid stimulating hormone (TSH)
 - D. thyrotropin releasing hormone (TRH)
 - E. triiodothreonine (T_3)
- 54. 17"-hydroxylase deficiency is characterized by a(n)
 - A. greatly elevated secretion of adrenocorticotrophic hormone (ACTH).
 - B. impaired androgen synthesis.
 - C. mineralocorticoid insufficiency.
 - D. male phenotype.
 - E. overproduction of cortisol.

- 55. Uncontrolled Type I diabetes mellitus (IDDM or juvenile-onset) is characterized by
 - A. autoimmune destruction of the pancreatic " cells.
 - B. decreased insulin sensitivity.
 - C. hypoglycemia.
 - D. increased glucose utilization.
 - E. ketoacidosis.
- 56. Insulin was first isolated by the research team of
 - A. Banting and Best.
 - B. Burns and Allen.
 - C. Michaelis and Menten.
 - D. Post and Albers.
 - E. Rebo and Zooty.
- 57. Unlike liver, muscle cannot release glucose into the bloodstream. This is because muscle lacks the enzyme
 - A. glucose 6-phosphatase.
 - B. glycogen phosphorylase.
 - C. hexokinase.
 - D. thiophorase.
 - E. transaminase.
- 58. In a fifty-yard dash, the major source of energy is
 - A. anerobic glycolysis.
 - B. degradation of muscle protein.
 - C. liver glycogen.
 - D. mixed oxidation of carbohydrates and fat.
 - E. oxidation of ketone bodies.
- 59. Rapid intraveneous administration of calcium would increase the secretion of
 - A. $1,25(OH)_2$ -cholecalciferol $(1,25(OH)_2D_3)$.
 - B. $24,25(OH)_2$ -cholecalciferol $(24,25(OH)_2D_3)$.
 - C. 25(OH)-cholecalciferol (25(OH)D₃).
 - D. calcitonin.
 - E. parathyroid hormone (PTH).

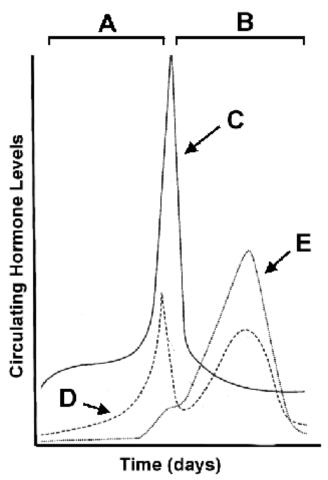
- 60. The onset of fever (the "chill") in a room at normal temperature is accompanied by
 - A. a closed posture.
 - B. an increased thermoregulatory setpoint.
 - C. a relatively thick insulating shell.
 - D. shivering.
 - E. all of the above.
- 61. The timing of ovulation during the normal menstrual cycle is determined by
 - A. acceleration of the gonadotropin releasing hormone (GnRH) pulse generator.
 - B. depression of the hypothalamic-gonadotrophs-ovarian regulatory axis.
 - C. estrogen secretion by the ovary.
 - D. progesterone secretion by the ovary.
 - E. summation of follicle stimulating hormone (FSH) pulses.

Directions: Each of the questions below consists of five statements. Select the *one* that is *FALSE* in each case.

- 62. Insulin enhances glucose utilization by
 - A. increasing ketone body production.
 - B. its permissive effect on glucokinase synthesis.
 - C. its stimulation of protein synthesis.
 - D. promoting translocation of GLUT4 to the plasmalemma.
 - E. stimulating glycogen synthase.
- 63. Relative to the typical postabsorptive period of an individual who eats regularly, prolonged starvation,
 - A. depends on triglycerides as the primary fuel source.
 - B. leads to increasing concentrations of counter-regulatory hormones.
 - C. promotes increased oxidation of ketone bodies.
 - D. promotes the degradation of protein to provide gluconeogenic substrates.
 - E. utilizes hepatic glycogen as the source of circulating glucose.
- 64. In the \$ cells of the pancreatic islets, excitation-secretion coupling
 - A. depends upon oxidation of glucose.
 - B. is mediated by entry of Ca⁺⁺ through voltage-gated channels.
 - C. is stimulated by sulfonylureas.
 - D. requires membrane hyperpolarization.
 - E. results in exocytosis of secretory granules.
- 65. In the fasciculata of the adrenal cortex, secretion of cortisol
 - A. depends upon synthesis of hormone from cholesterol.
 - B. is blocked in 11-hydroxylase deficiency.
 - C. is inhibited by metyrapone.
 - D. is stimulated by adrenocorticotrophic hormone (ACTH).
 - E. requires exocytosis of secretory granules.
- 66. Thermoregulatory responses to a warm environment include
 - A. behavioral changes such as an open posture.
 - B. inhibition of nonshivering thermogenesis.
 - C. piloerection.
 - D. shunting of blood to the cutaneous circulatory system.
 - E. stimulation of the sudomotor response.

- A. alanine cycle
- B. Cori cycle
- C. glucose/fatty acid cycle
- D. heat stroke cycle
- E. Krebs cycle
- 67. Exchange of metabolic substrates between liver and muscle that accompanies anaerobic exercise
- 68. Scavenging of carbon skeletons from protein degradation for gluconeogenesis
- 69. Impairment of hypothalamic thermostat by elevated body temperature
 - A. 21-hydroxylase deficiency
 - B. acromegaly
 - C. hypothyroidism
 - D. pseudohyperaldosteronism
 - E. testicular feminization
- 70. Inhibition of 11\$-hydroxysteroid dehydrogenase
- 71. Cretinous dwarf
- 72. Congenital adrenal hyperplasia

- A. Addison's disease
- B. Conn's syndrome
- C. Graves' disease
- D. Kallman's syndrome
- E. Turner's syndrome
- 73. Adrenalcortical insufficiency
- 74. Autoimmune stimulation of thyrotropin receptors
- 75. Primary hyperaldosteronism
 - A. adrenocorticotropic hormone (ACTH) and glucagon
 - B. calcitonin and parathyroid hormone (PTH)
 - C. follicle stimulating hormone (FSH) and luteinizing hormone (LH)
 - D. growth hormone (GH) and prolactin
 - E. inhibin and testosterone
- 76. Antagonistic actions
- 77. Synthesized in the same cell type
- 78. Synthesized as larger precursors that are hydrolyzed to yield multiple hormones
- 79. Heterogenous dimers with a common subunit



The figure above depicts an idealized human menstrual cycle.

- 80. Follicular phase
- 81. Secreted by the corpus luteum
- 82. Thermogenic
- 83. Increase in concentration is initiated by positive feedback regulatory loop.

- A. chorionic gonadotropin
- B. estradiol
- C. oxytocin
- D. progesterone
- E. prolactin
- 84. First endocrine recognition of pregnancy
- 85. Secreted by the neurohypophysis
- 86. Stimulates milk synthesis and secretion
- 87. "Rescue" of the corpus luteum

Directions: Each group of questions below consists of five lettered word or phrase pairs, followed by a list of numbered word or phrase pairs. Consider carefully the relationships between the members of each pair. For each numbered word or phrase pair, select the *one* lettered pair whose relationship is *most* similar. Note that a lettered pair may be used more than once.

- A. $1,25(OH)_2$ -cholecalciferol $(1,25(OH)_2D_3):1,24,25(OH)_3$ -cholecalciferol $(1,24,25(OH)_3D_3)$
- B. 25(OH)-cholecalciferol (25-OH D_3): 1,25(OH)₂-cholecalciferol (1,25(OH)₂ D_3)
- C. testosterone : dihydrotestosterone
- D. testosterone : estradiol
- E. thyroxine (T_4) : reverse triiodothreonine (rT_3)
- 88. thyroxine (T_4) : triiodothreonine (T_3)
- 89. corticosterone : aldosterone
- 90. 25(OH)-cholecalciferol (25-OH D₃): 24,25(OH)₂-cholecalciferol (24,25(OH)₂ D₃)
- 91. angiotensin II: angiotensin II
 - A. adrenal medulla : sympathetic postganglionic neuron
 - B. graafian follicle : corpus luteum
 - C. hypothalamus: adenohypophysis
 - D. osteoblasts : osteoclasts
 - E. thyroid: parathyroid
- 92. wolffian duct: male reproductive tract
- 93. thyrotrophs: thyroid follicular epithelium

Directions: Each set of lettered headings belowis followed by a list of numbered words or phrases. For each numbered word or phrase select

	A. B. C. D.	if the item is associated with (a) only. if the item is associated with (b) only. if the item is associated with both (a) and (b). if the item is associated with neither (a) nor (b).	
	(a) (b)	aldosterone cortisol	
94.	Enhanced secretion when stimulated with angiotensin II		
95.	Pregnenolone is a precursor.		
96.	Stimulates NaCl absorption in the sweat ducts upon long-term acclimation to a hot climate		
	(a) (b)	Sertoli cells Leydig cells	
97.	Secre	Secretes testosterone	
98.	Stimu	Stimulated by luteinizing hormone (LH)	
	(a) (b)	iodide deficiency Graves' disease	
99.	Stimulation of thyrotropin (TSH) secretion		
100.	Goiter		

Answers:

41.	E	
42.	D	
43.	E	
44.	A	
45.	C	
46.	A	
47.	C	
48.	D	
49.	D	
50.	D	
51.	C	
52.	В	
53.	A	
54.	В	
55.	E	
56.	A	
57.	A	
58.	A	
59.	D	
60.	E	
61.	C	
62.	A	
63.	E	
64.	D	
65.	E	
66.	C	
67.	В	
68.	A	

69.

70.

D

D

71.	C
72.	Δ
73.	Δ
74.	C
75.	В
76.	В
70. 77.	C
78.	A
79.	C
80.	A
81.	E
82.	E
83.	C
84.	A
85.	C
86.	E
87.	A
88.	В
89.	D
90.	E
91.	В
92.	В
93.	C
94.	A
95.	C
96.	
90. 97.	A B
97. 98.	В
99.	A
100.	C
100.	C